Delfield

Project _____

Item _____

Quantity _____

CSI Section 11400

Accessory Item
Pan/Tray Slides

Available on Specification Line and Meridian reach-in products.

TS1



18″ X 26″
Pan flange support

TS3

12″ X 20″
Pan flange support

TS2 - Universal Slide



12” x 20”
Pan bottom support

or



18” x 26”
Pan bottom support



ACCESSORY ITEM: PAN/TRAY SLIDES

Delfield

980 S. Isabella Road
Mt. Pleasant, MI 48858
www.delfield.com

Phone: 800-733-8948
Fax: 800-669-0619
Email: info@delfield.com

Approval _____

Date _____

Delfield

Model# _____

CSI Section 11400

Accessory Item: Pan/tray slides

TS5





18″ X 26″
Pan bottom support

TS6





12″ X 20″
Pan bottom support

TS4

18″ X 26″
Pan rod type flange support assembly
Fits in 1/2 section - 18 levels

Tray slide requirements for full sections at indicated centers

TYPE	1.5″ CENTERS	2″ CENTERS	3″ CENTERS	4″ CENTERS	5″ CENTERS	6″ CENTERS
TS1	17	26	17	13	10	8
TS2	-	25	17	12	10	8
TS3	-	-	17	12	9	7
TS5	-	-	-	13	10	8
TS6	-	-	-	13	10	8

Tray slide requirements for half sections (top half) at indicated centers

TYPE	1.5″ CENTERS	2″ CENTERS	3″ CENTERS	4″ CENTERS	5″ CENTERS	6″ CENTERS
TS1	7	10	6	5	4	4
TS2	-	10	6	5	4	4
TS3	-	-	6	5	4	3
TS5	-	-	-	5	4	4
TS6	-	-	-	5	4	3

Tray slide requirements for half sections (bottom half) at indicated centers

TYPE	1.5″ CENTERS	2″ CENTERS	3″ CENTERS	4″ CENTERS	5″ CENTERS	6″ CENTERS
TS1	8	12	8	6	5	4
TS2	-	10	6	6	5	4
TS3	-	-	8	6	5	4
TS5	-	-	-	6	5	4
TS6	-	-	-	6	5	4

Rack slide types TS4 are designed per half section. Spacing is at 1.5″ centers.

Delfield

980 S. Isabella Road
Mt. Pleasant, MI 48858
www.delfield.com

Phone: 800-733-8948
Fax: 800-669-0619
Email: info@delfield.com

Printed in the USA.
10/05
DATRAYSLIDE

Delfield reserves the right to make changes in design or specifications without prior notice.